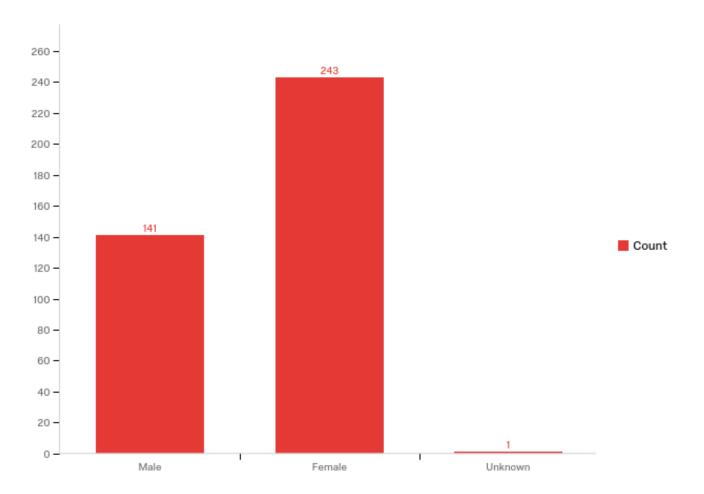


2018 Adult Immunization Survey - Michigan

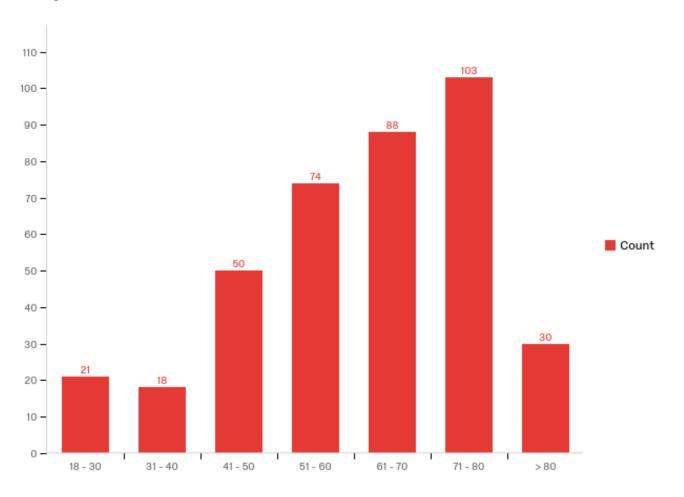
June 7th 2018, 11:38 am MDT

Q8 - Gender



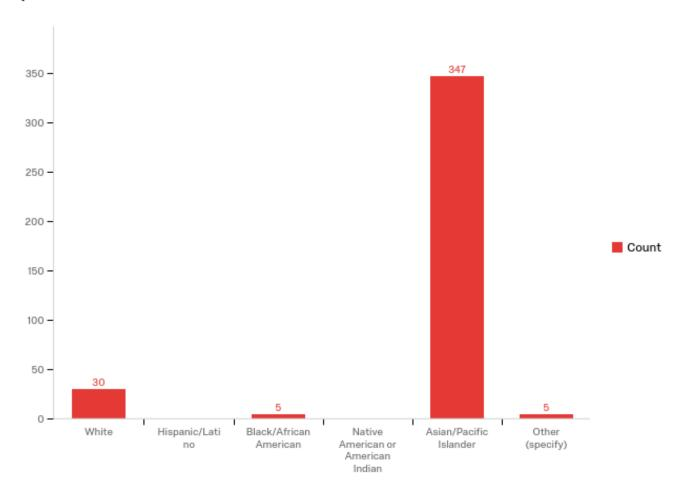
#	Answer	%	Count
1	Male	36.62%	141
2	Female	63.12%	243
3	Unknown	0.26%	1
	Total	100%	385

Q9 - Age



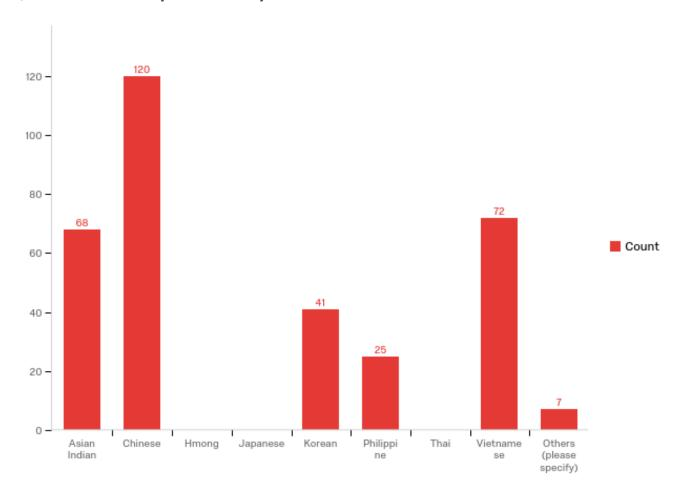
#	Answer	%	Count
1	18 - 30	5.47%	21
2	31 - 40	4.69%	18
3	41 - 50	13.02%	50
4	51 - 60	19.27%	74
5	61 - 70	22.92%	88
6	71 - 80	26.82%	103
7	> 80	7.81%	30
	Total	100%	384

Q11 - Race



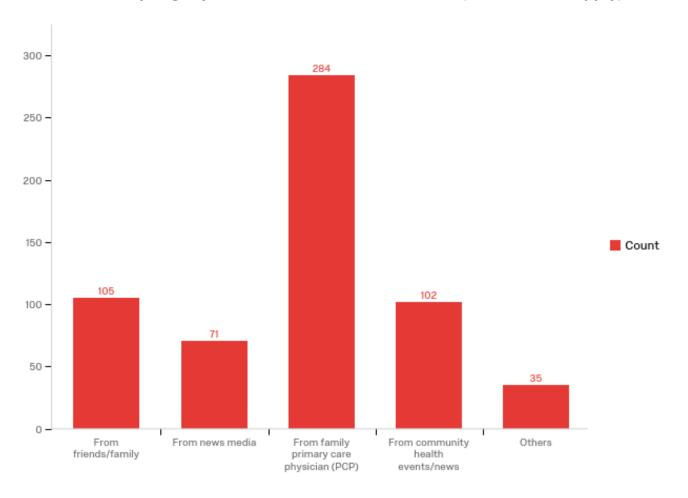
#	Answer	%	Count
1	White	7.75%	30
2	Hispanic/Latino	0.00%	0
3	Black/African American	1.29%	5
4	Native American or American Indian	0.00%	0
5	Asian/Pacific Islander	89.66%	347
6	Other (specify)	1.29%	5
	Total	100%	387

Q17 - Please select your ethnicity



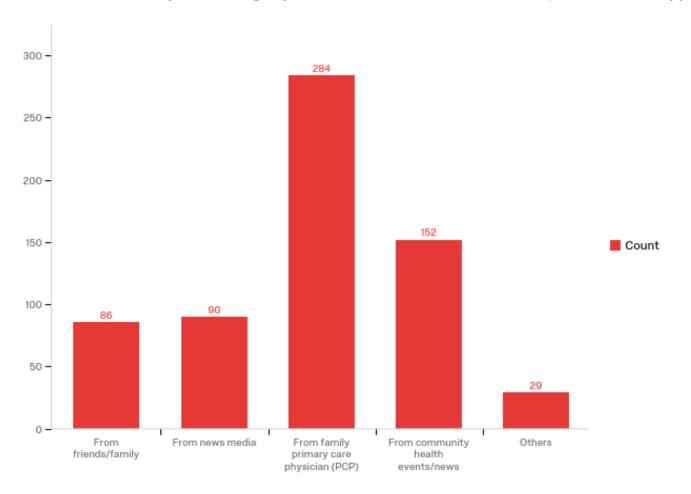
#	Answer	%	Count
1	Asian Indian	20.42%	68
2	Chinese	36.04%	120
3	Hmong	0.00%	0
4	Japanese	0.00%	0
5	Korean	12.31%	41
6	Philippine	7.51%	25
7	Thai	0.00%	0
8	Vietnamese	21.62%	72
9	Others (please specify)	2.10%	7
	Total	100%	333

Q13 - 1. How do you get your immunization information? (check all that apply)



#	Answer	%	Count
1	From friends/family	17.59%	105
2	From news media	11.89%	71
3	From family primary care physician (PCP)	47.57%	284
4	From community health events/news	17.09%	102
5	Others	5.86%	35
	Total	100%	597

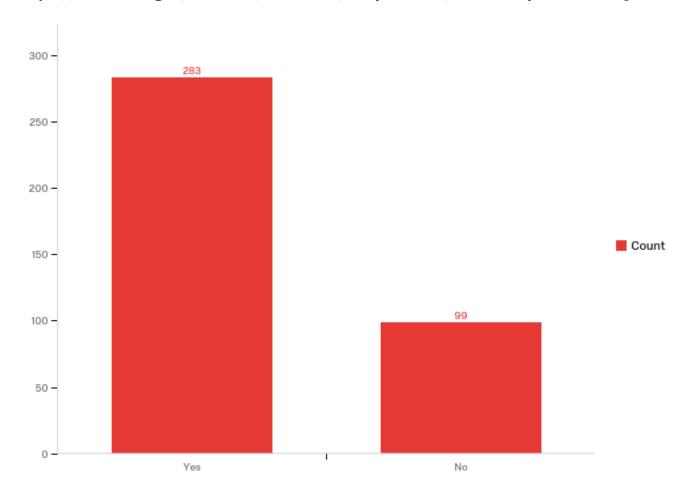
Q14 - 2. How would you like to get your immunization information? (check all that apply)



#	Answer	%	Count
1	From friends/family	13.42%	86
2	From news media	14.04%	90
3	From family primary care physician (PCP)	44.31%	284
4	From community health events/news	23.71%	152
5	Others	4.52%	29
	Total	100%	641

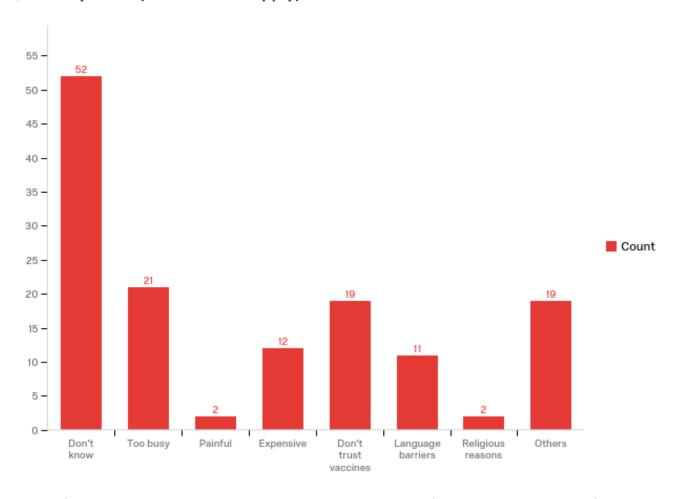
Q16 - 3. Have you been taking your recommended vaccines? [Please refer to the CDC site of the recommended adult immunization schedule:

https://www.cdc.gov/vaccines/schedules/easy-to-read/adult-easyread.html]



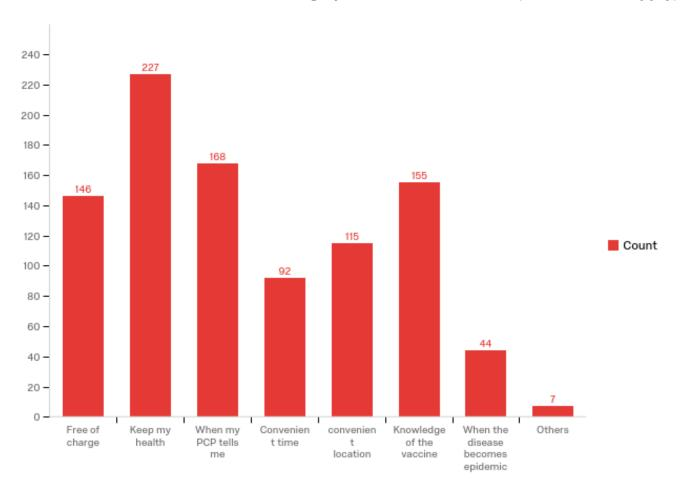
#	Answer	%	Count
1	Yes	74.08%	283
2	No	25.92%	99
	Total	100%	382

Q17 - Why not? (check all that apply)



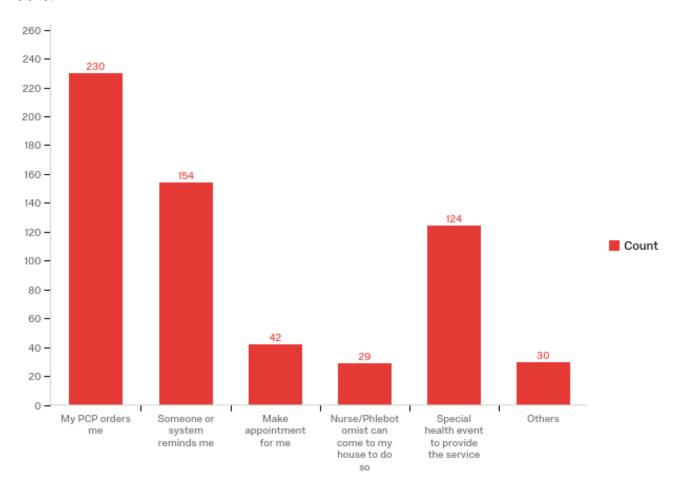
#	Answer	%	Count
1	Don't know	37.68%	52
2	Too busy	15.22%	21
3	Painful	1.45%	2
4	Expensive	8.70%	12
5	Don't trust vaccines	13.77%	19
6	Language barriers	7.97%	11
7	Religious reasons	1.45%	2
8	Others	13.77%	19
	Total	100%	138

Q18 - 4. What incentive would encourage you to take a vaccine? (check all that apply)



#	Answer	%	Count
1	Free of charge	15.30%	146
2	Keep my health	23.79%	227
3	When my PCP tells me	17.61%	168
4	Convenient time	9.64%	92
5	convenient location	12.05%	115
6	Knowledge of the vaccine	16.25%	155
7	When the disease becomes epidemic	4.61%	44
8	Others	0.73%	7
	Total	100%	954

Q19 - 5. What kind of system support would encourage you to take a vaccine? (check all that apply)



#	Answer	%	Count
1	My PCP orders me	37.77%	230
3	Someone or system reminds me	25.29%	154
4	Make appointment for me	6.90%	42
5	Nurse/Phlebotomist can come to my house to do so	4.76%	29
6	Special health event to provide the service	20.36%	124
7	Others	4.93%	30
	Total	100%	609